Oncology Investor Event ASCO 2021

JUNE 2021



Note Regarding Forward-Looking Statements

This presentation includes forward-looking statements that involve risks and uncertainties relating to future events and the future performance of Regeneron Pharmaceuticals. Inc. ("Regeneron" or the "Company"), and actual events or results may differ materially from these forward-looking statements. Words such as "anticipate." "expect." "intend." "plan." "believe." "seek," "estimate," variations of such words, and similar expressions are intended to identify such forward-looking statements, although not all forward-looking statements contain these identifying words. These statements concern, and these risks and uncertainties include, among others, the impact of SARS-CoV-2 (the virus that has caused the COVID-19 pandemic) on Regeneron's business and its employees, collaborators, and suppliers and other third parties on which Regeneron relies, Regeneron's and its collaborators' ability to continue to conduct research and clinical programs, Regeneron's ability to manage its supply chain, net product sales of products marketed or otherwise commercialized by Regeneron and/or its collaborators (collectively, "Regeneron's Products"), and the global economy; the nature, timing, and possible success and therapeutic applications of Regeneron's Products and product candidates being developed by Regeneron and/or its collaborators (collectively, "Regeneron's Product Candidates") and research and clinical programs now underway or planned, including without limitation Libtavo® (cemiplimab) as monotherapy or in combination with other of Regeneron's Product Candidates discussed in this presentation, including fianlimab (REGN3767). Regeneron's and its collaborators' other oncology programs (including odronextamab (REGN1979), REGN5458, REGN5459, REGN5093, and REGN5093-M114), Regeneron's and its collaborators' other hematology programs, Regeneron's and its collaborators' earlier-stage programs, and the use of human genetics in Regeneron's research programs; safety issues resulting from the administration of Regeneron's Products and Regeneron's Product Candidates in patients, including serious complications or side effects in connection with the use of Regeneron's Products and Regeneron's Product Candidates in clinical trials; the likelihood, timing, and scope of possible regulatory approval and commercial launch of Regeneron's Product Candidates and new indications for Regeneron's Products, including without limitation those listed above; the possible success of Regeneron's oncology strategy and the likelihood and timing of achieving any of the anticipated milestones described in this presentation: the extent to which the results from the research and development programs conducted by Regeneron and/or its collaborators may be replicated in other studies and/or lead to advancement of product candidates to clinical trials, therapeutic applications, or regulatory approval; ongoing regulatory obligations and oversight impacting Regeneron's Products (such as Libtayo), research and clinical programs, and business, including those relating to patient privacy; determinations by regulatory and administrative governmental authorities which may delay or restrict Regeneron's ability to continue to develop or commercialize Regeneron's Products and Regeneron's Product Candidates; competing drugs and product candidates that may be superior to, or more cost effective than, Regeneron's Products and Regeneron's Product Candidates: uncertainty of the utilization, market acceptance, and commercial success of Regeneron's Products and Regeneron's Product Candidates and the impact of studies (whether conducted by Regeneron's Products and Regeneron's Product Candidates; the availability and extent of reimbursement of Regeneron's Products from third-party payors, including private payor healthcare and insurance programs, health maintenance organizations, pharmacy benefit management companies, and government programs such as Medicare and Medicaid; coverage and reimbursement determinations by such payors and new policies and procedures adopted by such payors; the ability of Regeneron to manufacture and manage supply chains for multiple products and product candidates; the ability of Regeneron's collaborators, suppliers, or other third parties (as applicable) to perform manufacturing, filling, finishing, packaging, labeling, distribution, and other steps related to Regeneron's Products and Regeneron's Product Candidates; unanticipated expenses; the costs of developing, producing, and selling products; the ability of Regeneron to meet any of its financial projections or guidance and changes to the assumptions underlying those projections or guidance; risks associated with intellectual property of other parties and pending or future litigation relating thereto, other litigation and other proceedings and government investigations relating to the Company and/or its operations, the ultimate outcome of any such proceedings and investigations, and the impact any of the foregoing may have on Regeneron's business, prospects, operating results, and financial condition; and the potential for any license or collaboration agreement, including Regeneron's agreements with Sanofi, Bayer, and Teva Pharmaceutical Industries Ltd. (or their respective affiliated companies, as applicable), to be cancelled or terminated. A more complete description of these and other material risks can be found in Regeneron's filings with the U.S. Securities and Exchange Commission, including its Form 10-K for the fiscal year ended December 31, 2020 and Form 10-Q for the guarterly period ended March 31, 2021, in each case in the section thereof captioned "Item 1A. Risk Factors." Any forward-looking statements are made based on management's current beliefs and judgment, and the reader is cautioned not to rely on any forward-looking statements made by Regeneron. Regeneron does not undertake any obligation to update (publicly or otherwise) any forward-looking statement, including without limitation any financial projection or guidance, whether as a result of new information, future events, or otherwise.

REGENERON

Regeneron's Oncology R&D Leadership Team



George D. Yancopoulos, MD, PhD Co-Founder, President & Chief Scientific Officer



Israel Lowy, MD, PhD SVP, Translational Sciences and Oncology



David Weinreich, MD EVP, Global Clinical Development



Andres Sirulnik, MD, PhD SVP, Translational & Clinical Sciences Hematology

Agenda

Oncology Strategy Overview

David Weinreich, MD

Solid Tumors

Israel Lowy, MD, PhD

Bispecifics in Heme Malignancies

Andres Sirulnik, MD, PhD

Q&A Panel

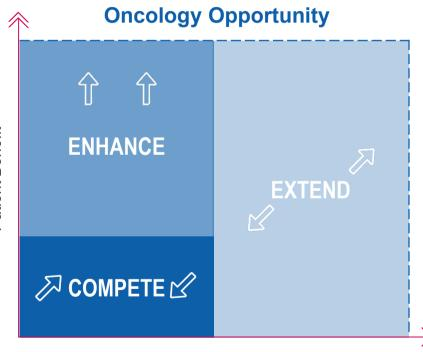


Oncology Strategy Overview

David Weinreich, MD EVP, Global Clinical Development



Oncology Strategy: Aspire to Compete, Enhance, & Extend



Tumor Types

COMPETE

LIBTAYO delivers potentially 'best-inclass' data in tumors responsive to PD-1 monotherapy

ENHANCE

Even for PD-1 responsive tumors, more than half of patients do not respond

EXTEND

Many tumor settings have limited responses to checkpoint inhibition

REGENERON

Libtayo - Foundational Therapy to Our Oncology Strategy



Dermato-oncology

Non-Small Cell Lung Cancer

Cervical Cancer

Advanced CSCC

· First approved anti-PD-1; adjuvant studies enrolling

Advanced BCC

• First-in-class anti-PD-1 now FDA approved; CHMP positive opinion

Advanced Melanoma (in combination with fianlimab)

· Positive clinical data in advanced melanoma

1L NSCLC

- Now FDA Approved in 1L PD-L1+ NSCLC; CHMP positive opinion
- Ph3 study in combination with chemotherapy fully-enrolled with interim analysis planned in 2H21

2L Cervical

- 1st immunotherapy to demonstrate improvement in Overall Survival
- Regulatory submissions expected in 2H21

LIBTAYO is a foundational piece to Regeneron's oncology strategy with expanding and maturing clinical data across many cancer settings

CSCC – Cutaneous Squamous Cell Carcinoma; BCC – Basal Cell Carcinoma; NSCLC – Non-Small Cell Lung Cancer

REGENERON

Libtayo is jointly developed with Sanofi

Significant Opportunity to Enhance & Extend Treatment Benefits

Despite the advancements in the field, there are many cancers that don't respond to anti PD-1 monotherapy

Even for those cancers that are responsive, many patients unfortunately do not benefit


Regeneron's clinical development pipeline of 12+ candidates has potential to address unmet need of the most prevalent cancer types

* Breast Lung * Colorectal * Prostate Stomach Liver Cervix Esophagus * Thyroid Bladder * Non-Hodgkin Lymphoma * Pancreatic * Leukemia Kidnev Endometrium Lip & Oral Cavity Mortality Melanoma * Ovary Incidence * Brain & CNS Laryngeal * Multiple Myeloma 0 500.000 1.000.000 1.500.000 2.000.000 2.500.000

Number of Cancer Cases Per Year



Regeneron's Oncology Toolkit Provides Unique Combinatorial Flexibility



9


Broad Pipeline Continues to Advance

		_		
	LIBTAYO*			Advanced Lung cancer (chemo combo); Adjuvant CSCC
ONGOING	REGN3767 (LAG-3)	+	LIBTAYO*	Advanced melanoma
	REGN6569 (GITR)	+	LIBTAYO*	Solid tumors
	REGN4018 (MUC16xCD3)	+	LIBTAYO*	2+ line Ovarian cancer
	REGN5668 (MUC16xCD28)	+	REGN4018 / LIBTAYO*	2+ line Ovarian cancer
	REGN5678 (PSMAxCD28)	+	LIBTAYO*	3+ line Prostate cancer
	REGN7075 (EGFRxCD28)	+	LIBTAYO*	Solid tumors
	REGN5093 (METxMET)			Advanced MET altered Lung cancer
	Odronextamab (CD20xCD3)			3+ line Lymphoma
	Odronextamab (CD20xCD3)	+	LIBTAYO*	3+ line Lymphoma
	REGN5458/9 (BCMAxCD3)			3+ line Multiple myeloma
	PSMAxCD3	+	REGN5678/LIBTAYO*	Prostate cancer
UPCOMING	REGN5093-M114 (METxMET ADC)			Advanced MET altered Lung cancer
	odronextamab (CD20xCD3)	+	B cell/CD28 costim	B-NHL
	odronextamab (CD20xCD3)	+	Standard of Care	B-NHL
	REGN5458/9 (BCMAxCD3)	+	Plasma cell/CD28 costim	Multiple myeloma
	REGN5458/9 (BCMAxCD3)	+	Standard of Care	Multiple myeloma
/elocImmune [®] Antibo	odies Anti-PD-1		CD3 BiSpecifics	Costim BiSpecifics New BiSp
* In (collaboration with Sanofi		This slide contains investigat	ional products not yet approved by regulatory authorities

* In collaboration with Sanofi

Ve 10





Libtayo – Expanding Clinical Data Across Diverse Cancers as Monotherapy and in Combination



American Society of Clinical Oncology (ASCO) 2021 Select Updates

Post-hoc analysis of the pivotal Libtayo trial for advanced NSCLC in a subset of patients with brain metastases

Positive results for Libtayo in combination with our investigational LAG-3 inhibitor fianlimab in advanced melanoma

... and several more posters and presentations

European Society for Medical Oncology (ESMO) 2021 Virtual Plenary

Positive Ph3 Libtayo results in advanced Cervical Cancer presented

LIBTAYO (cemiplimab) is a foundational piece to Regeneron's oncology strategy with expanding and maturing clinical data across many cancer settings

REGENERON

1L NSCLC: Libtayo Monotherapy Demonstrated a Significant and Clinically Meaningful Survival Benefit Over Chemotherapy

Superior Overall Survival vs. Chemo

Study Design – High Crossover

• 74% patients who progressed on platinum-based chemotherapy crossed over to Libtayo

Benefit in Underrepresented Patients

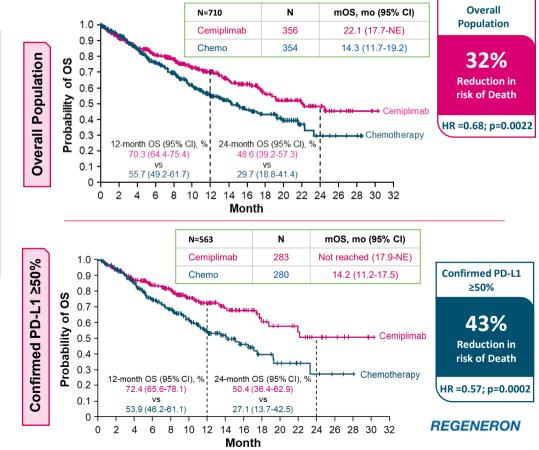
- 12% had pretreated and stable brain metastases
- 16% had locally advanced disease

Favorable Safety Profile

Libtayo is jointly developed with Sanofi

• LIBTAYO was discontinued due to adverse reactions in 6% of patients





New at ASCO 2021: Libtayo Data for 1L NSCLC Patients with Stable Brain Metastases at Baseline

PATIENTS TYPICALLY EXCLUDED FROM PRIOR 1L NSCLC STUDIES

Brain Metastases in NSCLC

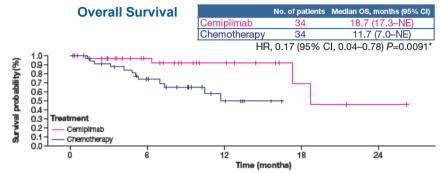
~10% of patients with newly diagnosed NSCLC~26% of patients with Stage IV NSCLC

For patients with NSCLC and brain metastases, prognosis is generally poor with a median OS of 7.8 months

Libtayo demonstrated <u>improved</u> OS, PFS, and ORR vs. chemotherapy for those patients with clinically stable brain metastases at baseline*

* Post-hoc subgroup analysis; findings are considered exploratory; nominal p value

Presented at the American Society of Clinical Oncology (ASCO) 2021 Virtual Scientific Meeting, June 4–8, 2021.



niection 350 mg

REGENERON

Tumor response

	Cemiplimab (n=34)	Chemotherapy (n=34)
Objective response rate, % (95% Cl)	41.2 (24.6–59.3)	8.8 (1. 9– 23.7)
Odds ratio (95% CI)	6.9 (1.7-27.8); P=0.0034*	
Best overall tumor response, n (%)		
Complete response	3 (8.8)	0
Partial response	11 (32.4)	3 (8.8)
Stable disease	9 (26.5)	18 (52.9)
Non-complete response/ non-partial disease	-	-
Progressive disease	7 (20.6)	9 (26.5)
Non-evaluable	4 (11.8)	4 (11.8)

14

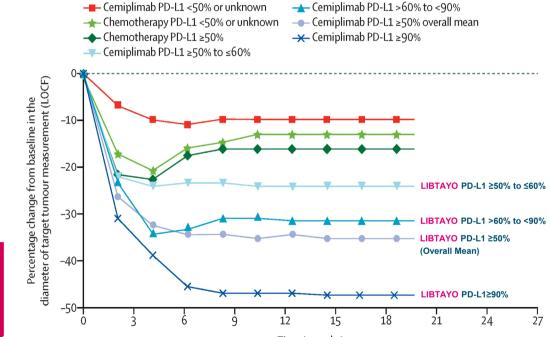
Data From 1L NSCLC Trial Highlights Correlation of PD-L1 Expression to Key Clinical Outcomes



Exploratory analysis emphasizes PD-L1 as an effective tumor biomarker for this patient group, with increasing PD-L1 expression correlating with better outcomes with Libtayo (cemiplimab)

These data deepen and enhance Libtayo's clinical profile supporting the use of Libtayo in 1L NSCLC in patients with high PD-L1 expression

Correlation of change in target tumor measurement with baseline PD-L1 proportion scores



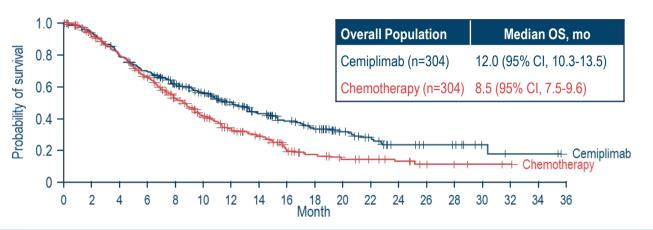
Time (months)

REGENERON

Libtayo is being jointly developed by Regeneron and Sanofi

15

Libtayo in 2L Cervical is the 1st Immunotherapy to Demonstrate Improvement in Overall Survival in Advanced Cervical Cancer



31% reduction in the risk of death

25% reduction in the risk of disease progression (HR: 0.75; p=0.00048)

16% ORR Libtayo vs. 6% ORR chemo (p=0.00004)

- Patients enrolled regardless of PD-L1 status
- Improvements in overall survival were seen in both squamous cell carcinoma and adenocarcinoma subgroups
- Regulatory submissions expected in 2H21

Presented at the European Society for Medical Oncology (ESMO) Virtual Plenary, May 12, 2021.



Libtayo is jointly developed with Sanofi

16

Libtayo in 2L Cervical: No New Safety Signals Identified

n (%), unless stated	Cemiplimab (n=300)		Chemotherapy (n=290)	
Median duration of exposure (range), weeks	15.2 (1.4–100.7)		10.1 (1.0-81.9)	
Treatment-emergent AEs, regardless of attribution	Any grade	Grade 3–5	Any grade	Grade 3–5
Overall	265 (88.3)	135 (45.0)	265 (91.4)	155 (53.4)
Led to discontinuation	26 (8.7)	20 (6.7)	15 (5.2)	11 (3.8)
Led to death	5 (1.7)	5 (1.7)	2 (0.7)	2 (0.7)
Treatment-related AEs				
Overall	170 (56.7)	44 (14.7)	236 (81.4)	117 (40.3)
Led to discontinuation	17 (5.7)	12 (4.0)	10 (3.4)	8 (2.8)
Led to death	0	0	2 (0.7)	2 (0.7)
Sponsor-identified immune-related AEs				
Overall	48 (16.0)	18 (6.0)	2 (0.7)	2 (0.7)
Led to discontinuation	15 (5.0)	11 (3.7)	2 (0.7)	2 (0.7)
Led to death	0	0	0	0

Treatment-emergent AEs in ≥15% of patients in either arm, n (%)	Cemiplimab (n=300)		Chemotherapy (n=290)	
	Any grade	Grade 3–5	Any grade	Grade 3–5
Overall	265 (88.3)	135 (45.0)	265 (91.4)	155 (53.4)
Anaemia	75 (25.0)	36 (12.0)	129 (44.5)	78 (26.9)
Nausea	55 (18.3)	1 (0.3)	97 (33.4)	6 (2.1)
Fatigue	50 (16.7)	4 (1.3)	45 (15.5)	4 (1.4)
Vomiting	48 (16.0)	2 (0.7)	68 (23.4)	7 (2.4)
Decreased appetite	45 (15.0)	1 (0.3)	46 (15.9)	2 (0.7)
Constipation	45 (15.0)	0	59 (20.3)	1 (0.3)
Pyrexia	35 (11.7)	1 (0.3)	61 (21.0)	0
Asthenia	33 (11.0)	7 (2.3)	44 (15.2)	3 (1.0)
Neutropenia	6 (2.0)	3 (1.0)	44 (15.2)	26 (9.0)

Presented at the European Society for Medical Oncology (ESMO) Virtual Plenary, May 12, 2021.

REGENERON

Libtayo is jointly developed with Sanofi

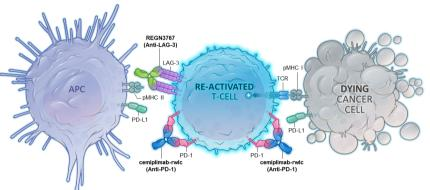
17

Fianlimab (anti-LAG-3) + Libtayo (anti-PD-1) – A Potential Treatment Option in Melanoma

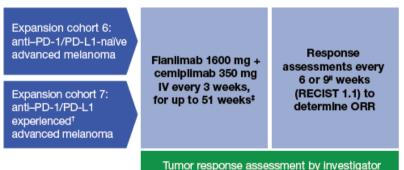
- Lymphocyte-activation gene 3 (LAG-3) is an immune checkpoint receptor that delivers an inhibitory signal to activated T cells
- LAG-3 expression in melanoma biopsies has been shown to be associated with therapeutic resistance to anti–PD-1, suggesting that LAG-3 immunosuppressive activity may be complementary to PD-1

New Data at ASCO 2021

Data from two expansion cohorts of patients with advanced melanoma (anti–PD-1/PD-L1-naïve or experienced) who were treated with fianlimab (anti-LAG-3) + Libtayo (cemiplimab)



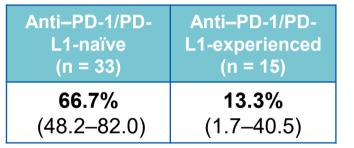
APC: Antigen-presenting cell; LAG-3: Lymphocyte-activation gene 3; PD-1: Programmed cell death protein 1; PD-L1: Programmed death-ligand 1; pMHC I: Peptide (antigen)-bound major histocompatibility complex class I, pMHC II: Peptide (antigen)-bound major histocompatibility complex class II; TCR: T-cell receptor



REGENERON

Fianlimab (anti-LAG-3) + Libtayo (anti-PD-1) – Compelling ORR in Phase 1 Expansion Cohorts for Advanced Melanoma

In two expansion cohorts from the ongoing Ph1 study; Overall Response Rate (95% CI):

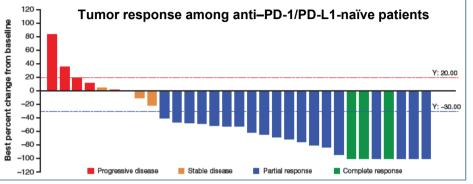


Median progression-free survival (mPFS) has not yet been reached (mPFS >12 mo)

12 mo PFS: **60.7%** in anti-PD-1/PD-L1 Naïve **9.5%** in anti-PD-1/PD-L1 Experienced

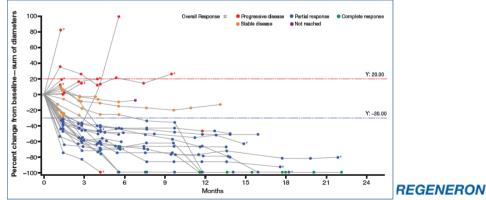
Median duration of response had not yet been reached

Presented at the American Society of Clinical Oncology (ASCO) 2021 Virtual Scientific Meeting, June 4–8, 2021.



Fianlimab 1600 mg + Libtayo 350 mg IV every 3 weeks, for up to 51 weeks

Tumor response over time for anti-PD-1/PD-L1-naïve patients



Fianlimab + Libtayo Expansion Cohorts Demonstrated Lower TEAEs vs. anti-PD-1 + CTLA-4 Combinations

Fianlimab + Libtayo demonstrated lower rates of TEAEs compared to approved anti-PD-1 + CTLA-4 combination therapy

	Advanced melanoma (N=48)			
n (%)	Any grade	Grade ≥3		
Any	43 (89.6)	19 (39.6)		
Most common				
Fatigue	18 (37.5)	1 (2.1)		
Rash	13 (27.1)	Û		
Nausea	8 (16.7)	0		
Constipation	7 (14.6)	0		
Vomiting	7 (14.6)	0		
Dyspnea	7 (14.6)	1 (2.1)		
Arthralgia	6 (12.5)	`O		
Diarrhea	6 (12.5)	0		
Myalgia	6 (12.5)	0		
Abdominal pain	5 (10.4)	0		
Adrenal insufficiency	5 (10.4)	Ō		
Back pain	5 (10.4)	1 (2.1)		
Chills	5 (10.4)	0		
Cough	5 (10.4)	0		
Decreased weight	5 (10.4)	Ō		
Headache	5 (10.4)	ō		
TEAEs reported in ≥10% of patients, ordered	by frequency of any grade.			


TEAEs: Treatment-Emergent Adverse Events

Expansion cohorts in the ongoing Ph1 of fianlimab + Libtayo continue to enroll

Ph3 program in 1L Melanoma to initiate in 2022



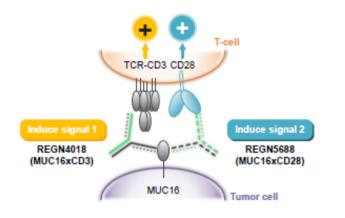
Select Updates Across Bispecific Platform



MUC16xCD3: Observing Early Efficacy Signals as Monotherapy in Recurrent Ovarian Cancer; Data from Ph1 Trial Next Year, or Sooner

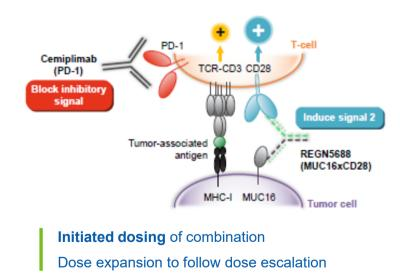
Novel Approach in Recurrent Ovarian Cancer Combining CD28 Costimulatory Bispecific with CD3 Bispecific or Libtayo

REGN5668 (MUC16xCD28) + REGN4018 (MUC16xCD3)



Dosing to commence in **2H21** Dose expansion to follow dose escalation

REGN5668 (MUC16xCD28) + Libtayo (cemiplimab)



Presented at the American Society of Clinical Oncology (ASCO) 2021 Virtual Scientific Meeting, June 4–8, 2021.

REGENERON

Costim Combinations: Enhance and Extend Benefits of Checkpoint Inhibitors

OTHER CD28 COSTIMS IN THE CLINIC (SOLID TUMORS)

REGN5678 (PSMAxCD28)



Evaluating combination with LIBTAYO

Prostate Cancer (metastatic castration-resistant)

 Dose escalation with Libtayo is ongoing; expect initial data next year or sooner

• PSMAxCD3 bispecific (IND in 2H21)

REGN7075 (EGFRxCD28)

Evaluating combination with LIBTAYO



Solid tumors, including: *Non-Small Cell Lung Cancer* Cutaneous Squamous Cell Carcinoma Colorectal Cancer (microsatellite stable) Triple Negative Breast Cancer

Dose escalation ongoing

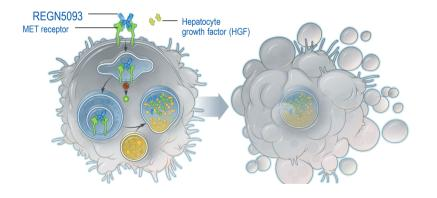
Now dosing combination with Libtayo

METxMET: Novel Mechanism Directed at Non-Small Cell Lung Cancer

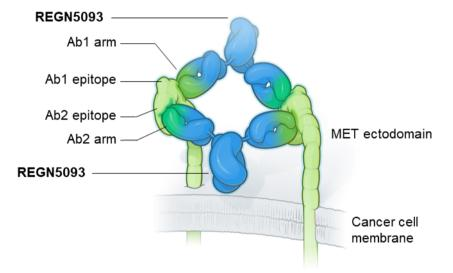
METxMET bispecific induces apoptosis of tumor cells

REGN5093 binds to MET receptors and prevents their interaction with HGF, a protein used by cancer cells to regulate cell growth. The REGN5093/MET complex then traffics to lysosomes for degradation.

Cancer cell undergoes apoptosis due to the disruption in cellsurvival signaling caused by REGN5093



Unique Properties of REGN5093 Bispecific Antibody



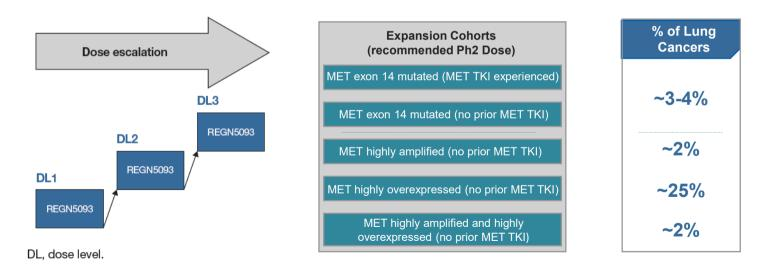
REGN5093, a METxMET bispecific, targets two distinct epitopes on the MET receptor, enabling rapid internalization of the surface protein, rather than activation

REGENERON

METxMET: Enrolling Patients in Dose Expansion Phase

REGN5093: Ph 1/2 Study in Patients with MET-Altered Advanced NSCLC

Dose escalation is complete; patients are enrolling in the dose expansion phase



REGENERON

REGN5093-M114: Bispecific Antibody-Drug Conjugate (ADC) to Enhance Activity in Met Overexpressing Cancers

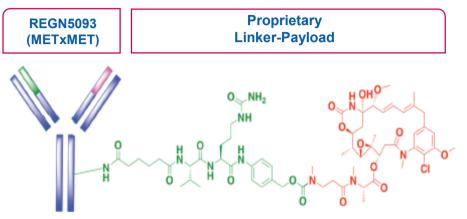
Proprietary ADC Platform

- Regeneron has developed a broad ADC platform with proprietary technologies and capabilities
- In preclinical models, our MET ADCs promote substantial and durable tumor regression with minimal off-target toxicities

We are exploring numerous conjugates across cancer and other settings

REGN5093-M114 takes advantage of the unique trafficking properties of the METxMET bispecific and is a promising candidate for the treatment of MET-overexpressing tumors

MET Protein Overexpression ~25% of lung cancers



Using a protease-cleavable linker, we conjugated METxMET bispecific antibody (REGN5093) to a maytansinoid payload to generate the METxMET ADC (REGN5093-M114)


REGN5093-M114

Phase 1/2 study in MET Overexpressing Advanced Cancer to initiate in 2H21

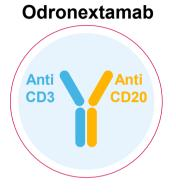
REGENERON

Bispecifics in Heme Malignancies

Andres Sirulnik, MD, PhD SVP, Translational & Clinical Sciences Hematology



Heme Malignancies - Select Updates



Potential best-in-class efficacy

R/R Follicular Lymphoma

• ORR=90%, CR=70%

R/R DLBCL (CAR-T naïve)ORR=55%, CR=55%

R/R DLBCL (post-CAR-T) • ORR=33%, CR=21%

Patient enrollment has resumed for FL and DLBCL in potentially pivotal monotherapy trials

REGN5458/5459



Expand potential best-in-class bispecific into earlier lines of multiple myeloma therapy in 2H21

R/R Multiple Myeloma

3-12mg: ORR=29%, VGPR or better= 25% 24-48mg: ORR=41%, VGPR or better= 41% 96mg: ORR=63%, VGPR or better= 63%

We are aggressively enrolling patients across these clinical programs and advancing our early-stage hematology portfolio

Key Takeaways from ASCO 2021

George D. Yancopoulos, MD, PhD Co-Founder, President & Chief Scientific Officer



Key Takeaways From ASCO 2021 Update

- Libtayo demonstrates broad efficacy across specific cancer populations; first immunotherapy to demonstrate OS in 2L Cervical
- Fianlimab (anti-LAG-3) plus Libtayo positive clinical data in advanced melanoma demonstrates best-in-class potential vs. standard of care; Ph3 to initiate in 2022
- Novel METxMET bispecific (REGN5093) advancing; REGN5093-M114 antibody drug conjugate (ADC) trial to initiate in met-overexpressed cancers
- Enrollment of FL and DLBCL patients in Odronextamab (CD20xCD3) monotherapy trials have resumed; Odronextamab demonstrates potential best-in-class efficacy with increasing durability
- Exclusive rights to BCMAxCD3 bispecifics obtained; REGN5458 continues to show deep and durable anti-tumor responses in relapsed or refractory multiple myeloma

Key Upcoming Oncology Milestones (12-18 months)

Libtayo

- Data anticipated in 1L NSCLC chemo combo in 2H21
- Regulatory submissions for 2L Cervical in 2H21

Fianlimab (LAG-3)

Ph3 in 1L Melanoma to initiate in 2022

Odronextamab (CD20xCD3)

- · Complete enrollment in potentially pivotal Phase 2 in NHL
- Initiate studies with subcutaneous formulation
- Initiate OLYMPIA Phase 3 program and combinations

REGN5458 (BCMAxCD3)

- · Complete enrollment in potentially pivotal Phase 2 in Multiple Myeloma
- Initiate studies with subcutaneous formulation
- Evaluate combinations with standard of care and novel agents

Solid Tumor bispecifics: Potential first data for MUC16xCD3 and PSMAxCD28

REGENERON

Q&A



George D. Yancopoulos, MD, PhD Co-Founder, President & Chief Scientific Officer



Israel Lowy, MD, PhD SVP, Translational Sciences and Oncology



David Weinreich, MD EVP, Global Clinical Development



Andres Sirulnik, MD, PhD SVP, Translational & Clinical Sciences Hematology



Marion McCourt EVP, Commercial

